

Surface Fixed

Papilio Bells Page 1 of 2



Instrument Components:







Eye Straps



Secure Screw M8 Square Nut






M6x12mm M8 Nyloc Nut Secure Screw

> Metric Conversion: 250mm/10" 550mm/22" 1240mm/49" 1.5m/59"




Installation Instructions











Weight of heaviest part 13kg (Notes)



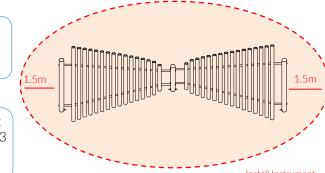




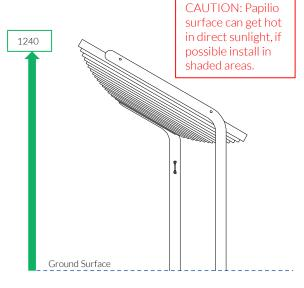
4. Make sure all fixings are covered and secure using cover caps provided

5. Once frame fixed in place install notes using Fixings provided. Finally install beaters using fixings provided.

(See Assembly Guide)



Install Instrument with 1.5m free space (from widest point) around it.












Surface Fixed

Papilio Bells Page 2 of 2



Instrument Components:



M8 Barrel Nuts











Thread Lock Solution
Required (Not Supplied)



